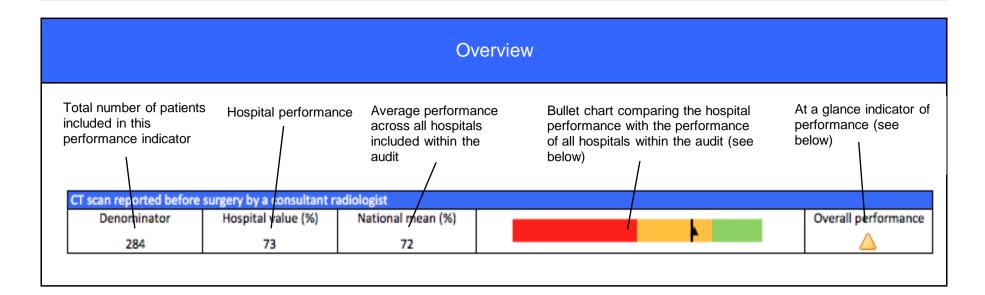
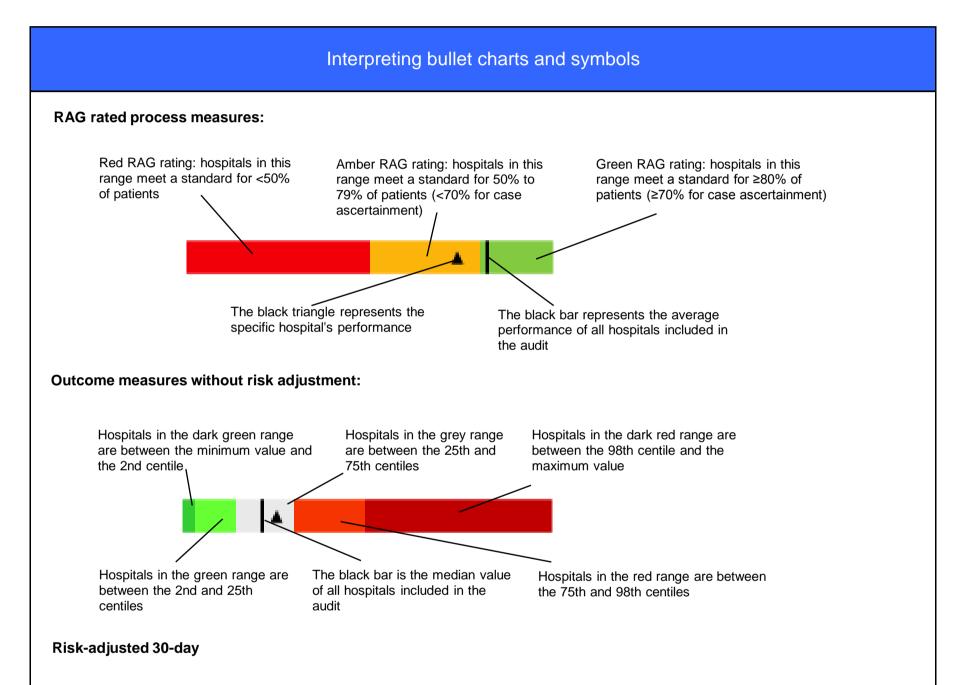
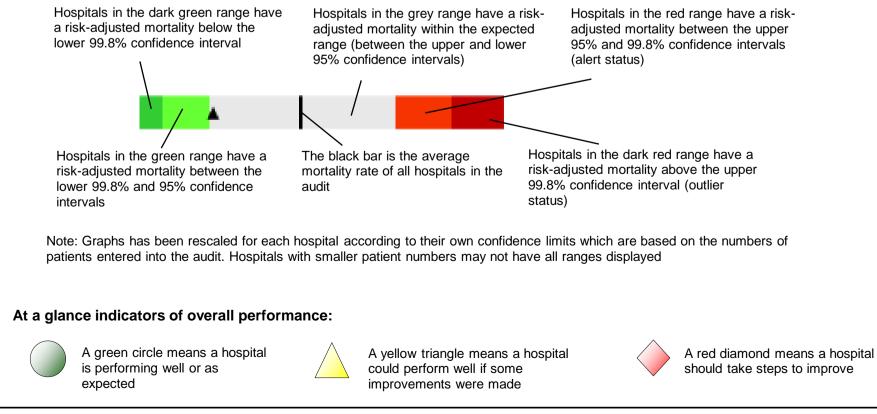
National Emergency Laparotomy Audit - Hospital Performance Indicators







Royal Free Hospital 1 December 2014 - 30 November 2015 Number of patients for this hospital included in the Second Patient Report of the National Emergency Laparotomy Audit: 92 Case ascertainment (Overall performance labled as n/a may indicate unavailable data, or uncertainty over data accuracy) 92

0430 430	ase ascertainment (Overail performance labled as that may indicate unavailable data, or uncertainty over data accuracy)					
		Hospital value (%)	National mean (%)		Overall performance	
		77	70			
			10			

CT scan reported before surgery by a consultant radiologist						
Denominator	Hospital value (%)	National mean (%)		Overall performance		
92	76	72		\bigtriangleup		

Risk of death documented before surgery						
Denominator	Hospital value (%)	National mean (%)		Overall performance		
92	62	64		\bigtriangleup		

Arrival in theatre within a timescale appropriate for urgency						
Denominator	Hospital value (%)	National mean (%)		Overall performance		
92	70	82		\bigtriangleup		

Preoperative review by a consultant surgeon and anaesthetist when the risk of death ≥5%						
Denominator	Hospital value (%)	National mean (%)		Overall performance		
66	31	57		\diamond		

Consultant surgeon and anaesthetist present in theatre when the risk of death ≥5%						
Denominator	Hospital value (%)	National mean (%)		Overall performance		
52	60	74		\bigtriangleup		

Consultant surgeon present in theatre when the risk of death ≥5%						
Denominator	Hospital value (%)	National mean (%)		Overall performance		
52	100	89				

Consultant anaesthetist present in theatre when the risk of death ≥5%						
Denominator	Hospital value (%)	National mean (%)		Overall performance		
52	60	82		\bigtriangleup		

Admitted to critical care	Admitted to critical care following surgery when the risk of death >10%						
Denominator	Hospital value (%)	National mean (%)		Overall performance			
52	81	85	-				

Assessment by elderly medicine specialist in patients aged 70 years and over						
Denominator	Hospital value (%)	National mean (%)		Overall performance		
37	14	10		\diamond		

Proportion of patients having an unplanned return to theatre after emergency laparotomy (a low value is preferable)							
Denominator	Hospital value (%)	National median (%)		Overall performance			
35	9.8	8.7		n/a			

Proportion of patients with unplanned critical care admission from the ward within 7 days of surgery (a low value is preferable)						
Denominator	Hospital value (%)	National median (%)		Overall performance		
92	2.2	3.3		n/a		

Median length of stay following surgery in patients surviving to hospital discharge (days)						
Number of patients	Hospital value (days)	National median (days)		Overall performance		
92	14.3	11.0		n/a		

Risk-adjusted mortality	-adjusted mortality within 30 days of surgery for Year 1 and 2 (a low value is preferable)					
	Hospital value (%)	National mean (%)		Overall performance		
	10.0	11.4				