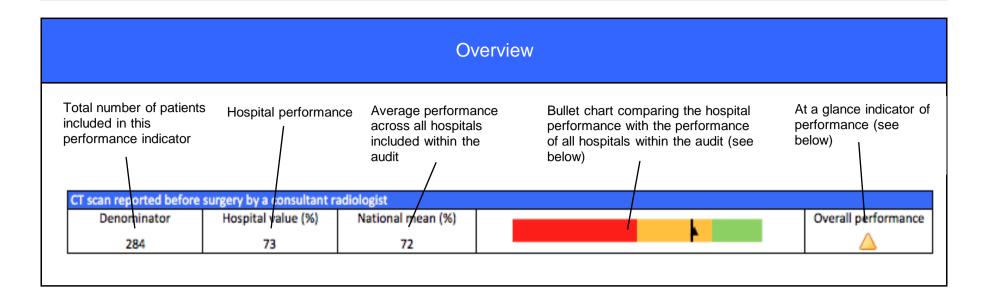
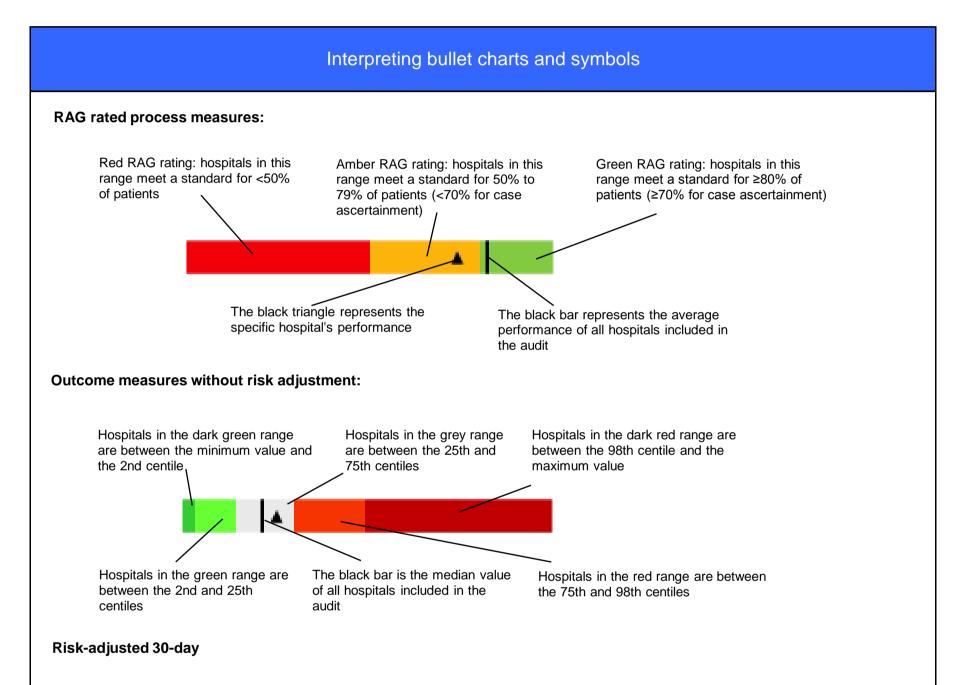
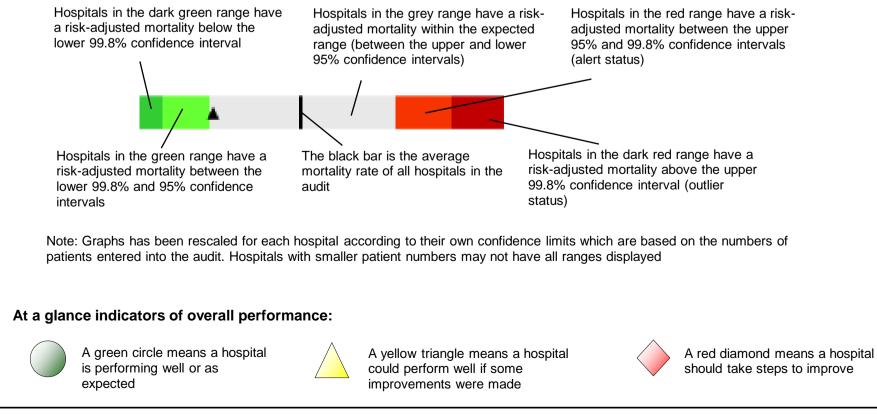
National Emergency Laparotomy Audit - Hospital Performance Indicators







Russells Hall Hospital 1 December 2014 - 30 November 2015 Number of patients for this hospital included in the Second Patient Report of the National Emergency Laparotomy Audit: 214

Case ascertainment (Overall performance labled as n/a may indicate unavailable data, or uncertainty over data accuracy)						
	Hospital value (%)	National mean (%)		Overall performance		
	89	70				

CT scan reported before surgery by a consultant radiologist							
Denominator	Hospital value (%)	National mean (%)		Overall performance			
214	75	72		\triangle			

Risk of death documented before surgery						
Denominator	Hospital value (%)	National mean (%)		Overall performance		
214	54	64		\bigtriangleup		

Arrival in theatre within a timescale appropriate for urgency						
Denominator	Hospital value (%)	National mean (%)		Overall performance		
214	77	82		\bigtriangleup		

Preoperative review by a consultant surgeon and anaesthetist when the risk of death ≥5%						
Denominator	Hospital value (%)	National mean (%)		Overall performance		
167	61	57		\bigtriangleup		

Consultant surgeon and	Consultant surgeon and anaesthetist present in theatre when the risk of death ≥5%					
Denominator	Hospital value (%)	National mean (%)		Overall performance		
149	89	74				

Consultant surgeon pres	Consultant surgeon present in theatre when the risk of death ≥5%						
Denominator	Hospital value (%)	National mean (%)		Overall performance			
149	95	89					

Consultant anaesthetist present in theatre when the risk of death ≥5%						
Denominator	Hospital value (%)	National mean (%)		Overall performance		
149	95	82				

Admitted to critical care following surgery when the risk of death >10%					
Denominator	Hospital value (%)	National mean (%)		Overall performance	
149	92	85			

Assessment by elderly medicine specialist in patients aged 70 years and over					
Denominator	Hospital value (%)	National mean (%)		Overall performance	
101	2	10		\diamond	

Proportion of patients ha	Proportion of patients having an unplanned return to theatre after emergency laparotomy (a low value is preferable)						
Denominator	Hospital value (%)	National median (%)		Overall performance			
100	8.4	8.7		n/a			

Proportion of patients with unplanned critical care admission from the ward within 7 days of surgery (a low value is preferable)						
Denominator	Hospital value (%)	National median (%)		Overall performance		
214	5.8	3.3		n/a		

Median length of stay fo	scharge (days)			
Number of patients	Hospital value (days)	National median (days)		Overall performance
214	11.2	11.0		n/a

Risk-adjusted mortality				
	Hospital value (%)	National mean (%)		Overall performance
	9.2	11.4		