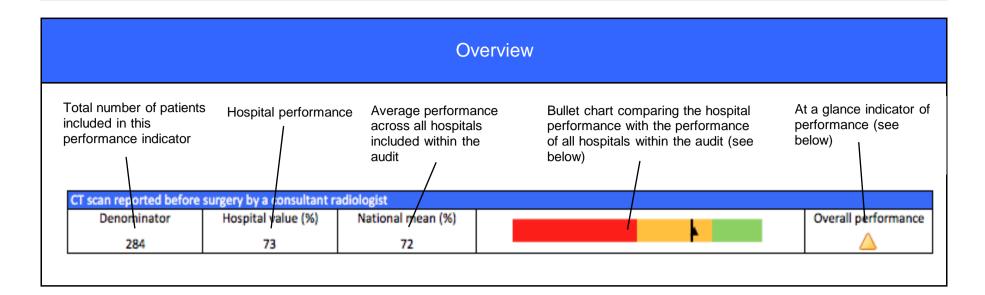
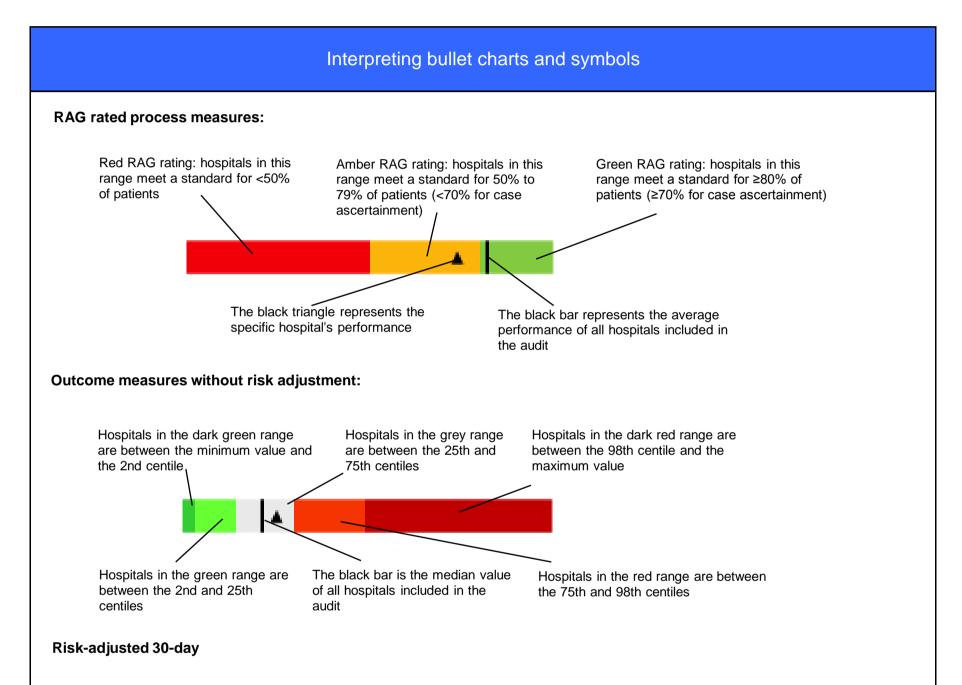
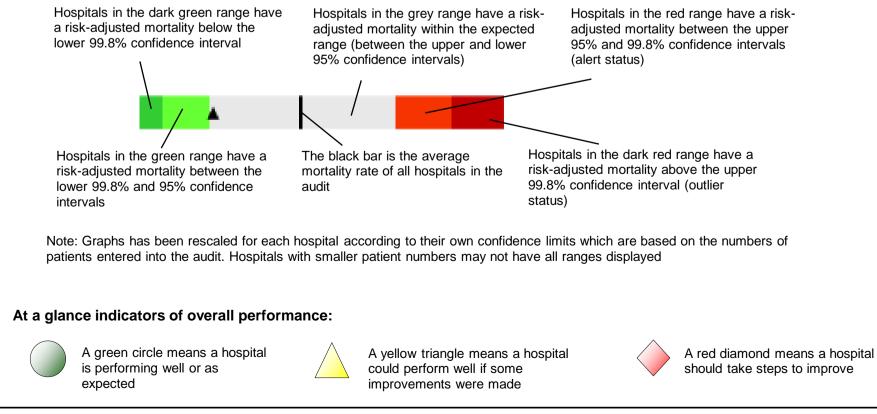
National Emergency Laparotomy Audit - Hospital Performance Indicators







The James Cook University Hospital

1 December 2014 - 30 November 2015

Number of patients for this hospital included in the Second Patient Report of the National Emergency Laparotomy Audit: 127

Case ascertainment (Overall performance labled as n/a may indicate unavailable data, or uncertainty over data accuracy)						
	Hospital value (%)	National mean (%)		Overall performance		
	96	70				

CT scan reported before surgery by a consultant radiologist						
Denominator	Hospital value (%)	National mean (%)		Overall performance		
127	72	72		\bigtriangleup		

Risk of death documented before surgery						
Denominator	Hospital value (%)	National mean (%)		Overall performance		
127	73	64		\bigtriangleup		

Arrival in theatre within a timescale appropriate for urgency						
Denominator	Hospital value (%)	National mean (%)		Overall performance		
127	79	82		\bigtriangleup		

Preoperative review by a consultant surgeon and anaesthetist when the risk of death ≥5%						
Denominator	Hospital value (%)	National mean (%)		Overall performance		
89	58	57		\bigtriangleup		

Consultant surgeon and	Consultant surgeon and anaesthetist present in theatre when the risk of death ≥5%						
Denominator	Hospital value (%)	National mean (%)		Overall performance			
79	78	74		\bigtriangleup			

Consultant surgeon pres	Consultant surgeon present in theatre when the risk of death ≥5%						
Denominator	Hospital value (%)	National mean (%)		Overall performance			
79	92	89					

Consultant anaesthetist present in theatre when the risk of death ≥5%						
Denominator	Hospital value (%)	National mean (%)		Overall performance		
79	86	82				

Admitted to critical care following surgery when the risk of death >10%					
Denominator	Hospital value (%)	National mean (%)		Overall performance	
79	95	85			

Assessment by elderly r	Assessment by elderly medicine specialist in patients aged 70 years and over						
Denominator	Hospital value (%)	National mean (%)		Overall performance			
57	7	10		\diamond			

Denominator	Hospital value (%)	n to theatre after emerge National median (%)	Overall performance
56	7.1	8.7	n/a

Proportion of patients w	Proportion of patients with unplanned critical care admission from the ward within 7 days of surgery (a low value is preferable)						
Denominator	Hospital value (%)	National median (%)		Overall performance			
127	5.6	3.3		n/a			

ledian length of stay following surgery in patients surviving to hospital discharge (days)						
Number of patients	Hospital value (days)	National median (days)		Overall performance		
127	13.3	11.0		n/a		

Risk-adjusted mortality	sk-adjusted mortality within 30 days of surgery for Year 1 and 2 (a low value is preferable)						
	Hospital value (%)	National mean (%)				Overall performance	
	10.9	11.4		_			