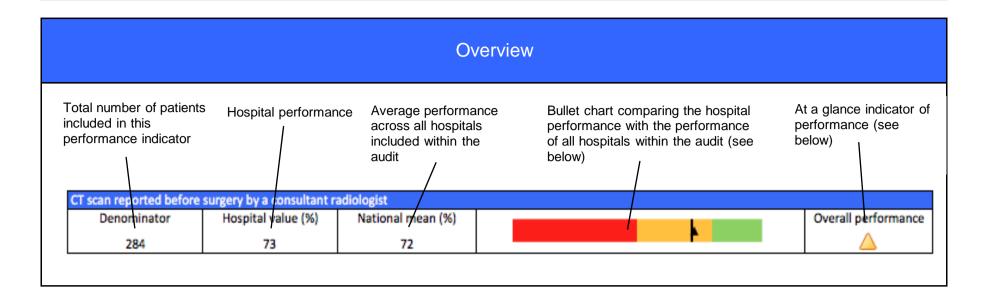
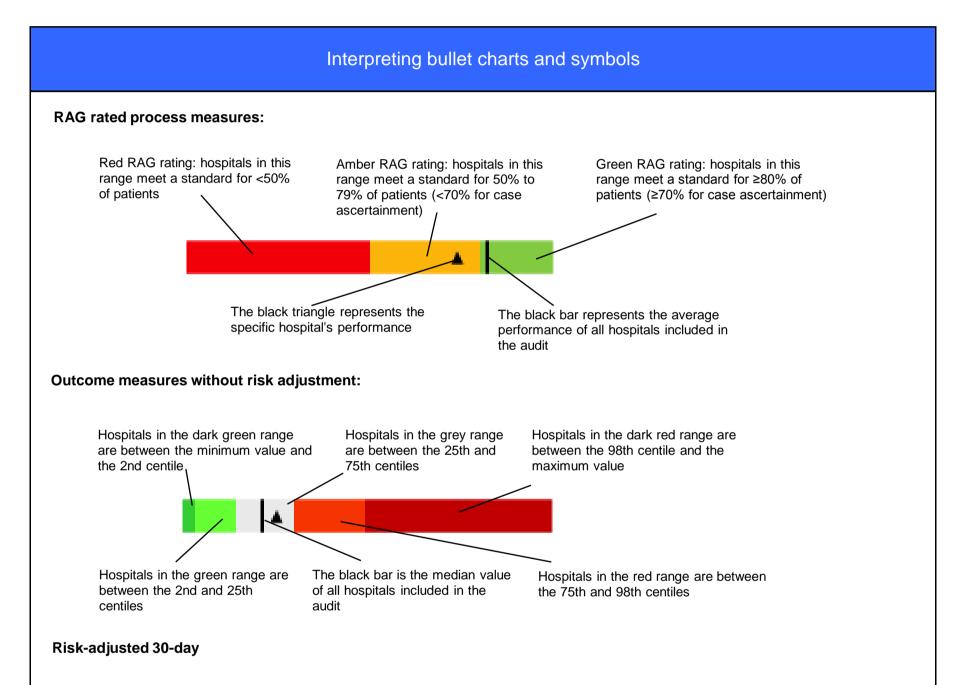
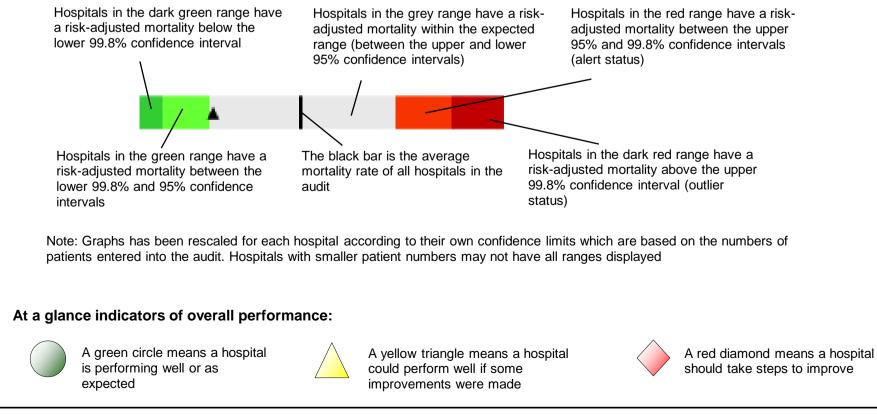
National Emergency Laparotomy Audit - Hospital Performance Indicators







Royal Albert Edward Infirmary

1 December 2014 - 30 November 2015

Number of patients for this hospital included in the Second Patient Report of the National Emergency Laparotomy Audit: 137

Case ascertainment (Overall performance labled as n/a may indicate unavailable data, or uncertainty over data accuracy)						
	Hospital value (%)	National mean (%)		Overall performance		
	76	70				

CT scan reported before surgery by a consultant radiologist						
Denominator	Hospital value (%)	National mean (%)		Overall performance		
137	81	72				

Risk of death documented before surgery						
Denominator	Hospital value (%)	National mean (%)		Overall performance		
137	82	64				

Arrival in theatre within a timescale appropriate for urgency						
Denominator	Hospital value (%)	National mean (%)		Overall performance		
137	84	82				

Preoperative review by a consultant surgeon and anaesthetist when the risk of death ≥5%						
Denominator	Hospital value (%)	National mean (%)		Overall performance		
105	65	57		\bigtriangleup		

Consultant surgeon and	Consultant surgeon and anaesthetist present in theatre when the risk of death ≥5%					
Denominator	Hospital value (%)	National mean (%)		Overall performance		
79	67	74		\triangle		

Consultant surgeon pres	Consultant surgeon present in theatre when the risk of death ≥5%						
Denominator	Hospital value (%)	National mean (%)		Overall performance			
79	92	89					

Consultant anaesthetist present in theatre when the risk of death ≥5%						
Denominator	Hospital value (%)	National mean (%)		Overall performance		
79	70	82		\bigtriangleup		

Admitted to critical care	Admitted to critical care following surgery when the risk of death >10%					
Denominator	Hospital value (%)	National mean (%)		Overall performance		
79	92	85				

Assessment by elderly r	Assessment by elderly medicine specialist in patients aged 70 years and over						
Denominator	Hospital value (%)	National mean (%)		Overall performance			
51	11	10		\diamond			

Denominator	Hospital value (%)	National median (%)	ncy laparotomy (a low value is preferable)	Overall performance
56	10.9	8.7		n/a

Proportion of patients w	Proportion of patients with unplanned critical care admission from the ward within 7 days of surgery (a low value is preferable)						
Denominator	Hospital value (%)	National median (%)		Overall performance			
137	2.2	3.3		n/a			

Median length of stay following surgery in patients surviving to hospital discharge (days)					
Number of patients	Hospital value (days)	National median (days)		Overall performance	
137	10.1	11.0		n/a	

Risk-adjusted mortality	within 30 days of surgery	value is preferable)		
	Hospital value (%)	National mean (%)		Overall performance
	13.3	11.4		